

The Whitsundays, made up of 74 islands and coastal town of Airlie Beach, is located halfway between Brisbane and Cairns on the Queensland coast. Find yourself in the heart of the Great Barrier Reef, the world's largest living structure, a massive stretch of coral teeming with marine life. Here, the mostly uninhabited islands are characterised by national parks, hiking trails and white sandy beaches.

Cruise Whitsundays is the region's largest and most experienced marine operator. We offer guests a range of day cruises and island resort connections. Cruises visit the Great Barrier Reef, Whitehaven Beach and islands, with unique overnight experiences also available including Australia's first underwater accommodation, "Reefsuites" which opened late 2019.

Resort Connections provide services between the islands and the Whitsunday Coast to link with the airports' arrivals and departures. Tours depart from Port of Airlie in Airlie Beach, Daydream Island and Hamilton Island.

Getting Here

BY AIF

If travelling to the Whitsundays from overseas, fly into Brisbane, Cairns, Sydney or Melbourne, and then book a domestic flight into one of the two airports in the Whitsundays. Brisbane offers the best range of connecting flights into the region.

The following two airports service the Whitsundays daily:

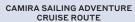
Great Barrier Reef Airport, Hamilton Island (HTI) Whitsunday Coast Airport, Proserpine (PPP)

Resort connections provide transfers between the mainland and airports, as well as Hamilton Island Marina and Daydream Island.





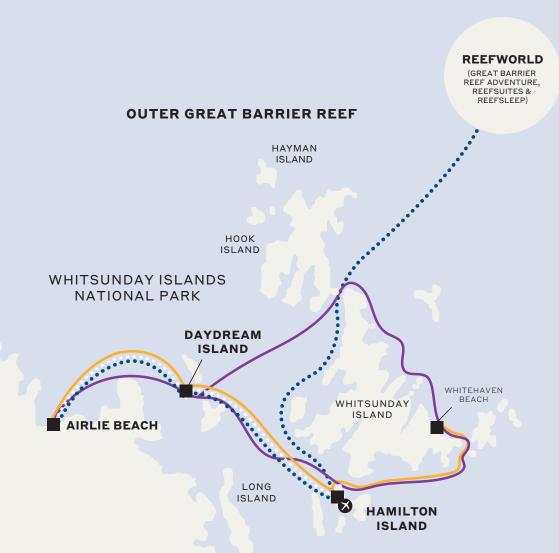













OVERNIGHT EXPERIENCES







REEFSUITES









INCLUSIONS

- Arrive at our accommodation via a scenic cruise through the Whitsundays to the Reefworld pontoon
- Private underwater suite
- Two underwater suites available (king double or twin single options)
- Each room features premium bedding, glass-walled ensuite and floor-to-ceiling views of the spectacular underwater world of the Great Barrier Reef
- All meals and beverages*, including breakfast, lunch, morning/afternoon teas and dinner
- Activities at the Reef including a private guided snorkelling tour

OPTIONAL EXTRAS

- Heli-scenic flights over Heart Reef
- · Introductory and certified diving
- Souvenir photos

REEFSLEEP







INCLUSIONS

- Scenic return cruise through the Whitsundays to the Reefworld pontoon
- A unique reef bed to sleep under the stars
- All meals and beverages* including breakfast, lunches, morning/afternoon teas and dinner
- Activities at the Reef including a semi-submarine tour

OPTIONAL EXTRAS

- Heli-scenic flights over Heart Reef
- Introductory and certified diving
- Souvenir photos
- · Guided snorkelling tour

*Beverage package includes beer, wine and soft drinks only (spirits & cocktails additional)



(A) WHAT TO BRING -

Small overnight bag Protective clothing Toiletries Hat & Sunscreen

Change of clothes Camera

Swimwear Cash/credit card for optional activities Beach towel

DAY EXPERIENCES

GREAT BARRIER REEF ADVENTURE

(L) FULL DAY CRUISE

250 PAX

INCLUSIONS

- Snorkelling, all gear provided, including wetsuits and stinger suits, with 100+ metres of snorkelling area to explore
- Four hours at Hardy Reef
- Semi-submarine guided tour
- Underwater observatory
- Lunch, morning and afternoon tea

OPTIONAL EXTRAS

- · Heli-scenic flights to Heart Reef
- · Introductory and certified diving
- · Souvenir photos
- Guided snorkelling tours

CAMIRA SAILING ADVENTURE

(L) FULL DAY CRUISE QQ 60 PAX



INCLUSIONS

- Sailing through the Whitsunday Islands
- BBQ buffet lunch, morning and afternoon tea
- Soft drink, water, beer and wine from 11am
- Snorkelling equipment and protective stinger suits
- Beach activities
- Guided walk to Hill Inlet and lookout

WHITEHAVEN & HILL INLET CHILL & GRILL

FULL DAY CRUISE



INCLUSIONS

- Cruise through the Whitsunday Islands, with up to 6 hours on Whitehaven Beach
- Lunch, morning and afternoon tea
- Guided walk to Hill Inlet and lookout
- Guided walk to Solway Circuit lookout and Chance Bay
- Dedicated host for duration of day
- Beach games

WHITEHAVEN BEACH HALF DAY ADVENTURE

(L) HALF DAY CRUISE QQ 200 PAX



Morning and afternoon departures available.

INCLUSIONS

- Scenic cruise through the Whitsunday Islands
- Spend up to 2 hours at the southern end of Whitehaven Beach
- Morning or afternoon tea
- Protective stinger suits
- Self guided Solway Circuit walk



^{*}PAX numbers are dependant on tide